

About me:

- Primary Care PA, Kaiser
 Permanente 2013- present
- Graduated from University of Washington – 2013
- Seattle Met "Top Doc"
 2016, 2019 & 2022
- Den Leader- Pack 564
 Kenmore
- Eagle Scout- Troop 438
 Bellevue





Shop Plans

Get Care

Find a Doctor

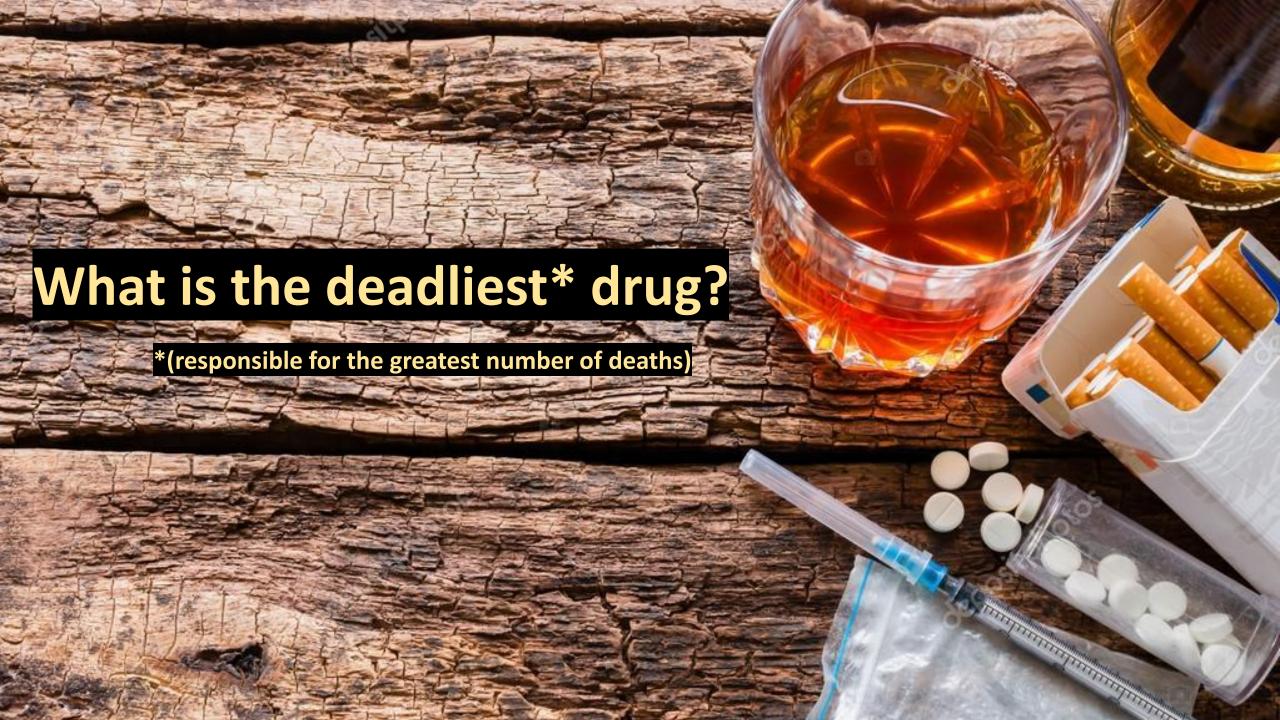
Member Resources



Ryan Buchan, PA-C

Accepting New Patients

"My goal is to help patients better understand the circumstances surrounding their health, so that they can make informed decisions in a comfortable setting."





TOBACCO

90% of daily tobacco users begin by age 18

Smoking damages blood vessels and can make them thicken and grow narrower. This makes your heart beat faster and your blood pressure go up. Smoking also predisposes you to developing dangerous blood clots.

With 480,000 deaths each year, cigarette smoking is the <u>leading cause of preventable death</u> in the United states.

Smoking increases risk of cardiovascular disease (like heart attack and stroke) by 2-4 times, and smokers are 12 to 13 times more likely to die from COPD

Lung diseases caused by smoking include COPD, which includes emphysema and chronic bronchitis.

Cigarette smoking causes 90% of all lung cancers, but that's not all...

TOBACCO

Smoking can cause cancer almost anywhere in your body.



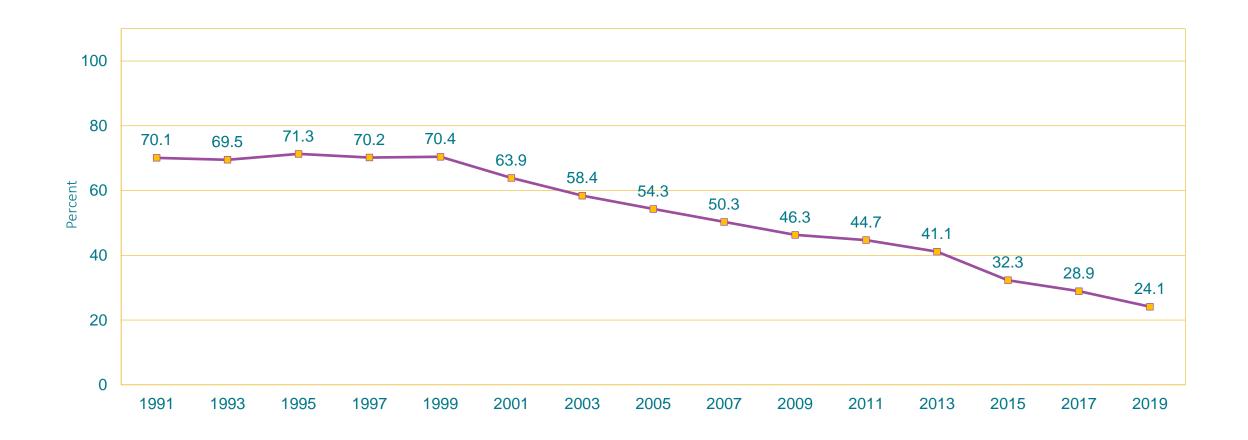
If nobody smoked, one of every three cancer deaths in the United States would not happen.

TOBACCO

WHAT KIND OF LUNGS DO YOU WANT?



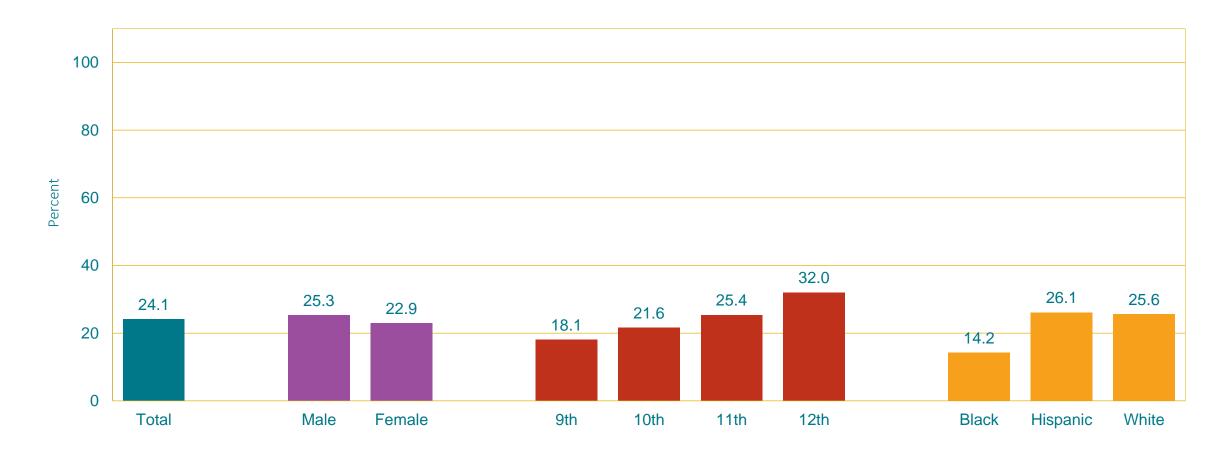
Percentage of High School Students Who Ever Tried Cigarette Smoking,* 1991-2019[†]



^{*}Even one or two puffs

[†]Decreased 1991-2019, no change 1991-1999, decreased 1999-2019 [Based on linear and quadratic trend analyses using logistic regression models controlling for sex, race/ethnicity, and grade (p < 0.05). Significant linear trends (if present) across all available years are described first followed by linear changes in each segment of significant quadratic trends (if present).] This graph contains weighted results.

Percentage of High School Students Who Ever Tried Cigarette Smoking,* by Sex, **Grade**,† **and**Race/Ethnicity,† 2019



^{*}Even one or two puffs

 $^{^{\}dagger}$ 10th > 9th, 11th > 9th, 12th > 9th, 12th > 10th, 12th > 11th; H > B, W > B (Based on t-test analysis, p < 0.05.) All Hispanic students are included in the Hispanic category. All other races are non-Hispanic. This graph contains weighted results.

Percentage of High School Students Who Ever Used an Electronic Vapor Product,* 2015-2019[†]

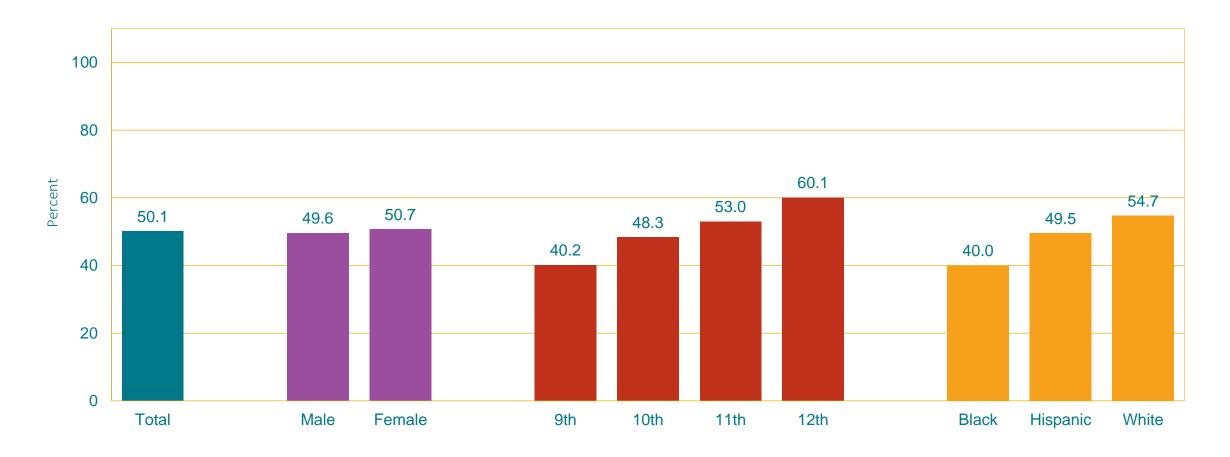


This graph contains weighted results.

^{*}Including e-cigarettes, e-cigars, e-pipes, vape pipes, vaping pens, e-hookahs, and hookah pens [such as blu, NJOY, Vuse, MarkTen, Logic, Vapin Plus, eGo, and Halo]

†Increased 2015-2019 [Based on linear trend analyses using logistic regression models controlling for sex, race/ethnicity, and grade (p < 0.05).]

Percentage of High School Students Who Ever Used an Electronic Vapor Product,* by Sex, **Grade**,† **and**Race/Ethnicity,† 2019



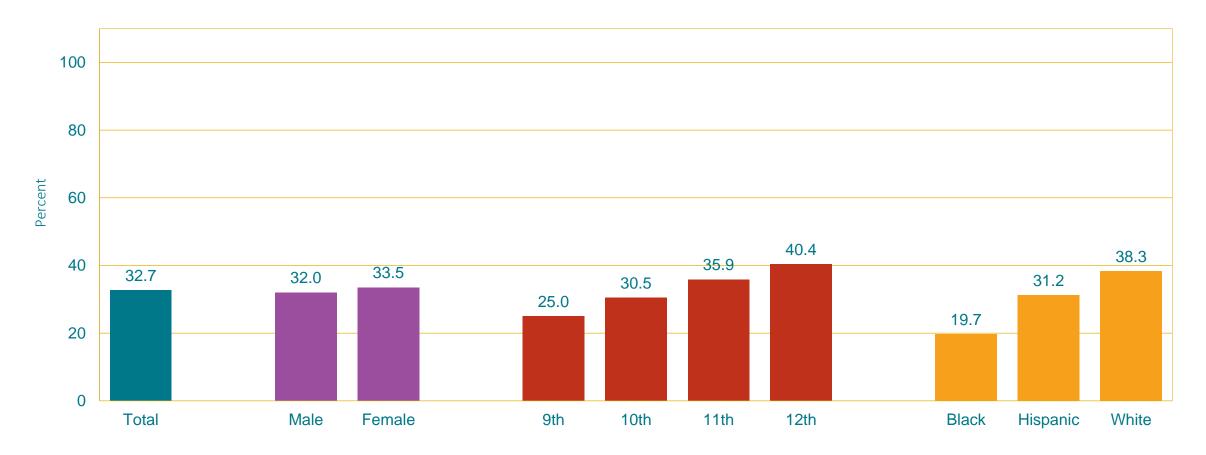
^{*}Including e-cigarettes, e-cigars, e-pipes, vape pipes, vaping pens, e-hookahs, and hookah pens [such as blu, NJOY, Vuse, MarkTen, Logic, Vapin Plus, eGo, and Halo]

†10th > 9th, 11th > 9th, 11th > 10th, 12th > 9th, 12th > 10th, 12th > 11th; H > B, W > B, W > H (Based on t-test analysis, p < 0.05.)

All Hispanic students are included in the Hispanic category. All other races are non-Hispanic.

This graph contains weighted results.

Percentage of High School Students Who Currently Used an Electronic Vapor Product,* by Sex, **Grade**,† **and**Race/Ethnicity,† 2019



^{*}Including e-cigarettes, e-cigars, e-pipes, vape pipes, vaping pens, e-hookahs, and hookah pens [such as blu, NJOY, Vuse, MarkTen, Logic, Vapin Plus, eGo, and Halo], on at least 1 day during the 30 days before the survey

[†]10th > 9th, 11th > 9th, 12th > 10th, 12th > 10th, 12th > 11th; H > B, W > B, W > H (Based on t-test analysis, p < 0.05.) All Hispanic students are included in the Hispanic category. All other races are non-Hispanic. This graph contains weighted results.

Generally accepted by the public as a safer alternative to smoking.

E-Cigarettes only became commercially available in the US in 2006

They are handheld battery-operated devices that heat liquids containing various ingredients such as nicotine and artificial flavorings. They can look like USB drives and are inconspicuous.

VAPING

The biggest risk with E-Cigarettes is the lack of evidence...

8 out of 10 current youth users of e-cigarettes use flavored e-cigarettes, with fruit, mint, candy, and menthol flavors among the most commonly used.

Kids can order "e-juice" on the Internet. The legal age to buy is 18, but online stores don't always ask for proof of age







NOW...Scientific Evidence on Effects of Smoking!

A monthly examinations of a group of people from various walks of life, 45 percent of this

After ten months, the medical specialist reports

no adverse effects on the nose, throat and sinuses of the group from smoking Chesterfield.





20,679* Physicians LUCKIES are less irritating'

[t's toasted"

Your Throat Protection against irritation against cough

It's healthy, until it's not...







Yes, you need

never feel

over-smoked

.... that's the

Miracle of

VAPING

E-Vapor Associated Lung Injury (EVALI)

- As of February 18, 2020, a total of 2,807 hospitalized EVALI cases or deaths have been reported to CDC from all 50 states
- As of February 2020 there have been 68 confirmed deaths.
- Vitamin E acetate is strongly associated with EVALI, but other factors are involved.
- Pathophysiology is unknown, but it appears that vaping can cause sudden onset of inflammation in the lungs. Patients appear to have a severe pneumonia, but do not respond to antibiotics.

Patients who developed EVALI were primarily young males!

- 66% were male
- Median age was 24
- 15% were under 18 (youngest was 13 years old)
- 37% were 18-24
- 24% were 25-34
- 24% were >35



Alcohol *is* a drug! And it's the most widely used drug. Excessive alcohol use leads to approximately 95,000 deaths per year

ALCOHOL

Alcohol poisoning, a medical emergency that results from high blood alcohol levels

Violence, including homicide, suicide, sexual assault, and intimate partner violence.


Alters your judgement, thoughts, and decision-making. Increases your risk of injury or death due to increased confidence despite loss of judgement and coordination (Auto accidents, drowning, falls, burns, or violence)

Risky sexual behaviors that can result in unintended pregnancy or sexually transmitted diseases, including HIV.

Miscarriage and stillbirth or fetal alcohol spectrum disorders among pregnant women.

May aggravate depression, anxiety, or other mental health issues.

> Worsens sleep quality, which makes it more difficult to deal with stress.



ALCOHOL

Long-term health consequences of alcohol:

High blood pressure, heart disease, stroke, liver disease, and digestive problems.

Learning and memory problems, including dementia and poor school performance.

Social problems, including lost productivity, family problems, and unemployment.

Cancer of the breast, mouth, throat, esophagus, liver, and colon.

Weakening of the immune system, increasing the chances of getting sick.

Mental health problems, including depression and anxiety.

Alcohol use disorders, or alcohol dependence

Source: https://www.cdc.gov/alcohol/fact-sheets/alcohol-use.htm

ALCOHOL

People who should not drink alcohol:

- Younger than age 21.
- Pregnant or may be pregnant.
- Driving, planning to drive, or participating in other activities requiring skill, coordination, and alertness.
- Taking certain over-the-counter or prescription medications.
- People with certain medical conditions or taking certain medications that can adversely interact with alcohol.
- People with history of alcoholism, strong family history of alcoholism, or are unable to control the amount they drink

ALCOHOL

Alcohol is one of the *few drugs* that can be fatal in withdrawal!

- With regular heavy drinking your body can form a physical dependency on the drug, in addition to a psychological one.
- Suddenly stopping drinking can be dangerous leading to sudden, dangerous increases in blood pressure, fast heart rate, agitation, confusion, shaking tremors, uncontrolled sweating, fever, seizures, tactile/visual/auditory hallucinations, and ultimately death in a number of cases.
- These symptoms indicate a condition call "Delirium Tremens" (DTs). DTs constitute a medical emergency that requires immediate medical attention.
- Patients will need hospitalization to reduce risk of death.
 Without medical treatment, 20% of patients with DTs will die as a result.



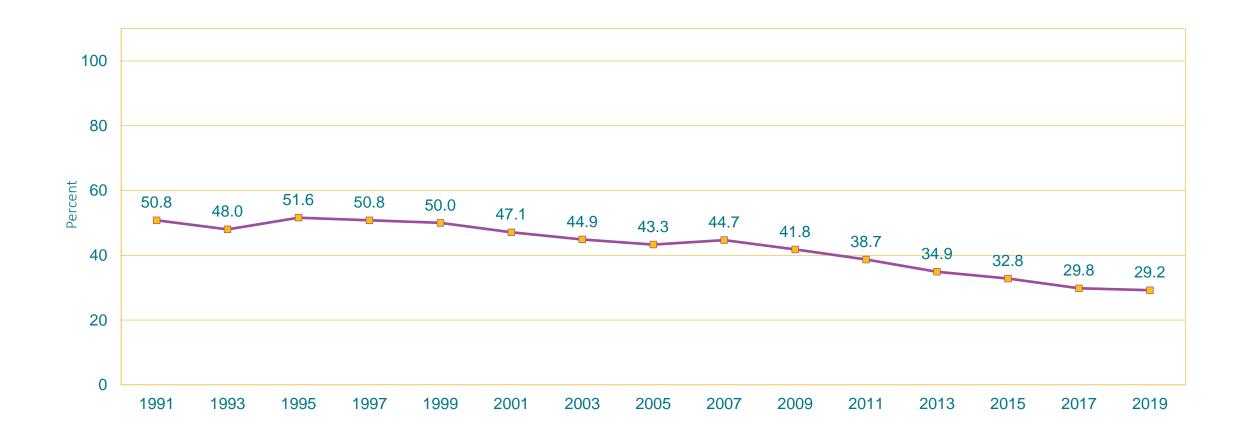
Percentage of High School Students Who Had Their First Drink of Alcohol Before Age 13 Years,* 1991-2019[†]



^{*}Other than a few sips

[†]Decreased 1991-2019, no change 1991-1999, decreased 1999-2019 [Based on linear and quadratic trend analyses using logistic regression models controlling for sex, race/ethnicity, and grade (p < 0.05). Significant linear trends (if present) across all available years are described first followed by linear changes in each segment of significant quadratic trends (if present).] This graph contains weighted results.

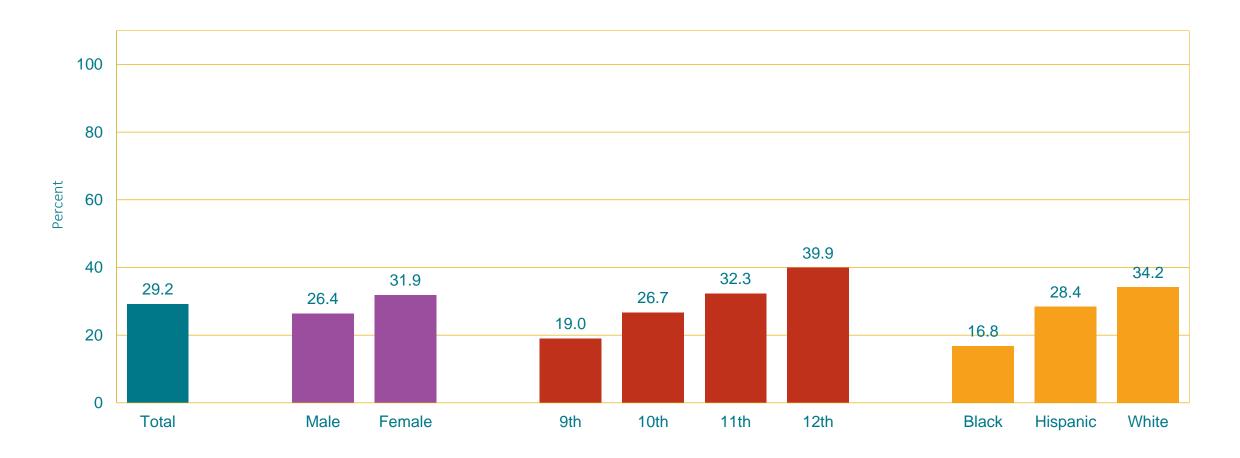
Percentage of High School Students Who Currently Drank Alcohol,* 1991-2019[†]



^{*}At least one drink of alcohol, on at least 1 day during the 30 days before the survey

[†]Decreased 1991-2019, decreased 1991-2007, decreased 2007-2019 [Based on linear and quadratic trend analyses using logistic regression models controlling for sex, race/ethnicity, and grade (p < 0.05). Significant linear trends (if present) across all available years are described first followed by linear changes in each segment of significant quadratic trends (if present).] This graph contains weighted results.

Percentage of High School Students Who Currently Drank Alcohol,* by Sex,† **Grade**,† **and Race/Ethnicity**,† **2019**



^{*}At least one drink of alcohol, on at least 1 day during the 30 days before the survey

[†]F > M; 10th > 9th, 11th > 9th, 11th > 10th, 12th > 9th, 12th > 10th, 12th > 11th; H > B, W > B, W > H (Based on t-test analysis, p < 0.05.) All Hispanic students are included in the Hispanic category. All other races are non-Hispanic. This graph contains weighted results.



CANNABIS

"marijuana" is the dried leaves/ flowers/ oils from the cannabis plant. It contains a psychoactive hallucinogenic compound called THC.

Cannabis is the most commonly used psychotropic drug in the United States, after alcohol. Its use is widespread among young people. In 2018, more than 11.8 million young adults used cannabis in the past year.

With the growing popularity of vaping devices, teens have started vaping THC (the ingredient in marijuana that produces the high), with nearly 4% of 12th graders saying they vape THC daily. In addition, the number of young people who believe regular cannabis use is risky is decreasing.

Source: https://www.drugabuse.gov/publications/drugfacts/marijuana

CANNABIS

Long term effects

Cannabis can be addictive.

Smoking/ Vaping leads to increased risk of lung damage, including COPD, lung infections (Pneumonia, Flu, Covid19), and lung cancer.

May cause hallucinations, delusions, or psychosis in high doses

Impairs memory, learning and cognition, Aggravates anxiety and causes mood changes, Impairs coordination Intense nausea and vomiting. Regular, long-term cannabis use can lead to some people to develop *Cannabinoid Hyperemesis*Syndrome. This causes users to experience regular cycles of severe nausea, vomiting, and dehydration, sometimes requiring emergency medical attention.

Cannabis also affects brain development. When people begin using cannabis as teenagers, the drug may impair thinking, memory, and learning functions and affect how the brain builds connections between the areas necessary for these functions.

CANNABIS

The Teen Brain

THC acts on specific brain cell receptors that ordinarily react to natural THC-like chemicals. These natural chemicals play a role in normal brain development and function.

A study from New Zealand conducted in part by researchers at Duke University showed that people who started using cannabis heavily in their teens and had an ongoing cannabis use disorder lost an average of 8 IQ points between ages 13 and 38.

The lost mental abilities didn't fully return in those who quit cannabis as adults. Those who started using cannabis as adults didn't show notable IQ declines.

People who begin using cannabis <u>before age 18 are 4-7</u> times more likely than adults to develop a cannabis use disorder.

What's worse, research shows that cannabis use can have <u>permanent</u> effects on the developing brain when use begins in adolescence, especially with regular or heavy use.

MARIJUANA

The Teen Brain



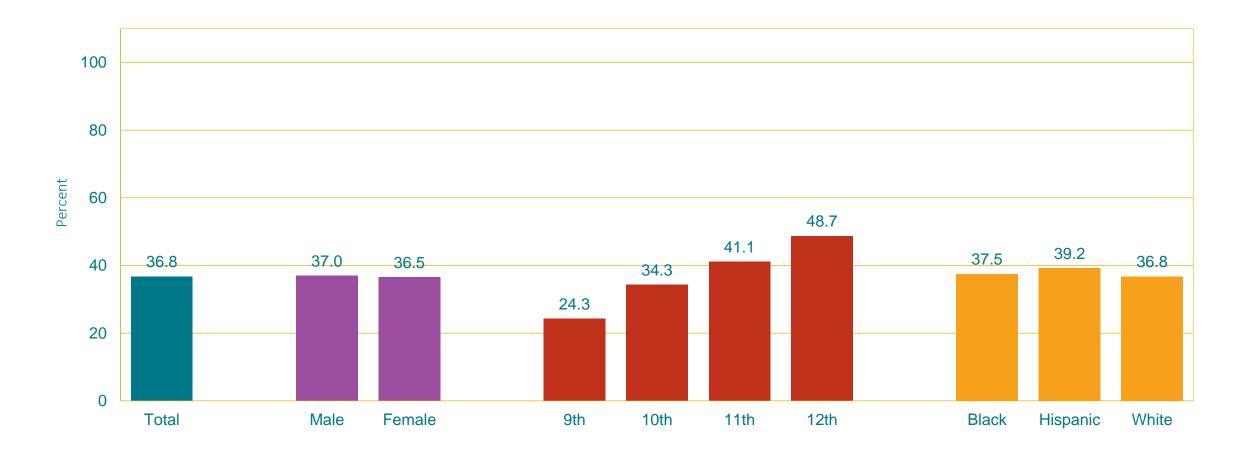
Percentage of High School Students Who Ever Used Cannabis,* 1991-2019[†]



^{*}One or more times during their life

[†]Increased, 1991-1997, decreased, 1997-2019 [Based on linear and quadratic trend analyses using logistic regression models controlling for sex, race/ethnicity, and grade (p < 0.05). Significant linear trends (if present) across all available years are described first followed by linear changes in each segment of significant quadratic trends (if present).] This graph contains weighted results.

Percentage of High School Students Who Ever Used Cannabis,* by Sex, Grade,† and Race/Ethnicity, 2019



^{*}One or more times during their life

[†]10th > 9th, 11th > 9th, 11th > 10th, 12th > 9th, 12th > 10th, 12th > 11th (Based on t-test analysis, p < 0.05.) All Hispanic students are included in the Hispanic category. All other races are non-Hispanic. This graph contains weighted results.

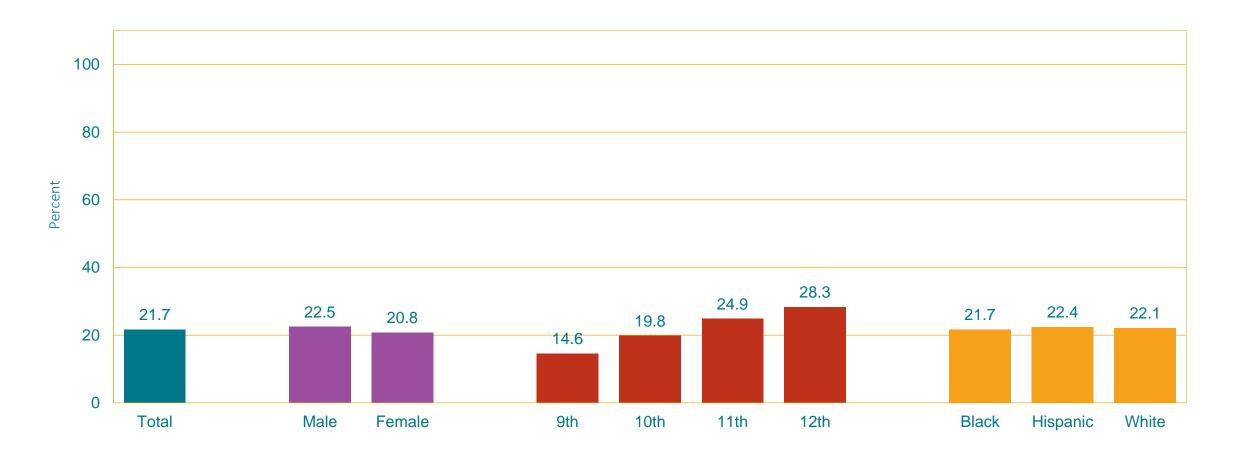
Percentage of High School Students Who Currently Used Cannabis,* 1991-2019[†]



^{*}One or more times during the 30 days before the survey

[†]Increased, 1991-1995, decreased, 1995-2019 [Based on linear and quadratic trend analyses using logistic regression models controlling for sex, race/ethnicity, and grade (p < 0.05). Significant linear trends (if present) across all available years are described first followed by linear changes in each segment of significant quadratic trends (if present).] This graph contains weighted results.

Percentage of High School Students Who Currently Used Cannabis,* by Sex, **Grade**,† **and Race/Ethnicity**, **2019**



^{*}One or more times during the 30 days before the survey

^{†10}th > 9th, 11th > 9th, 11th > 10th, 12th > 9th, 12th > 10th, 12th > 11th (Based on t-test analysis, p < 0.05.) All Hispanic students are included in the Hispanic category. All other races are non-Hispanic. This graph contains weighted results.



COCAINE

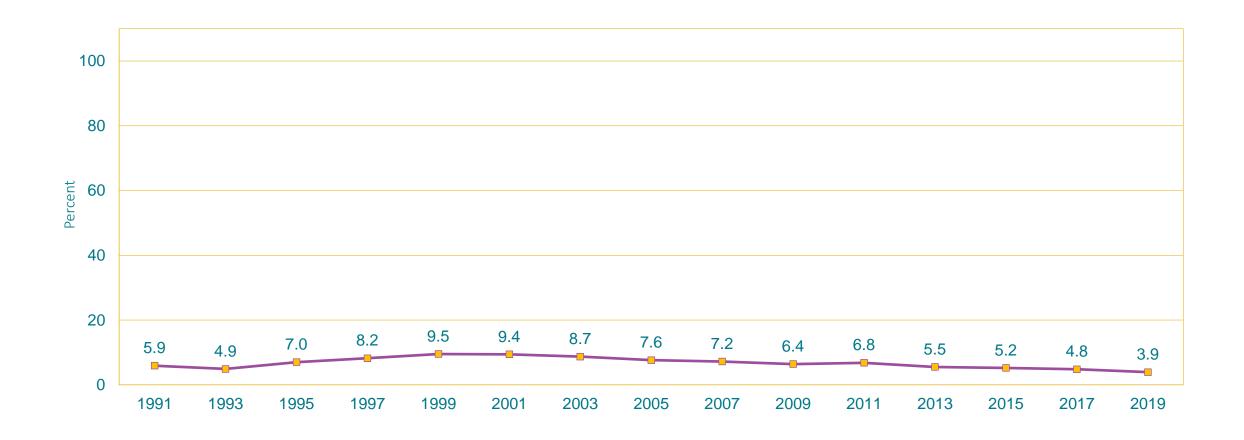
Cocaine is a powerfully addictive stimulant drug made from the leaves of the coca plant native to South America.

Cocaine is typically snorted into the nose, but can be smoked or injected.

Cocaine use can cause a host of health issues, including increased blood pressure, rapid pulse, increased body temperature, headache, abdominal pain, nausea, loss of smell, nosebleeds, nasal damage and trouble swallowing from snorting; infection and death of bowel tissue from decreased blood flow; poor nutrition and weight loss; lung damage from smoking. insomnia, restlessness, anxiety, erratic and violent behavior, panic attacks, paranoia, psychosis, heart rhythm problems, heart attack, stroke, seizure, coma.

The biggest risk with cocaine use is heart attack and death.

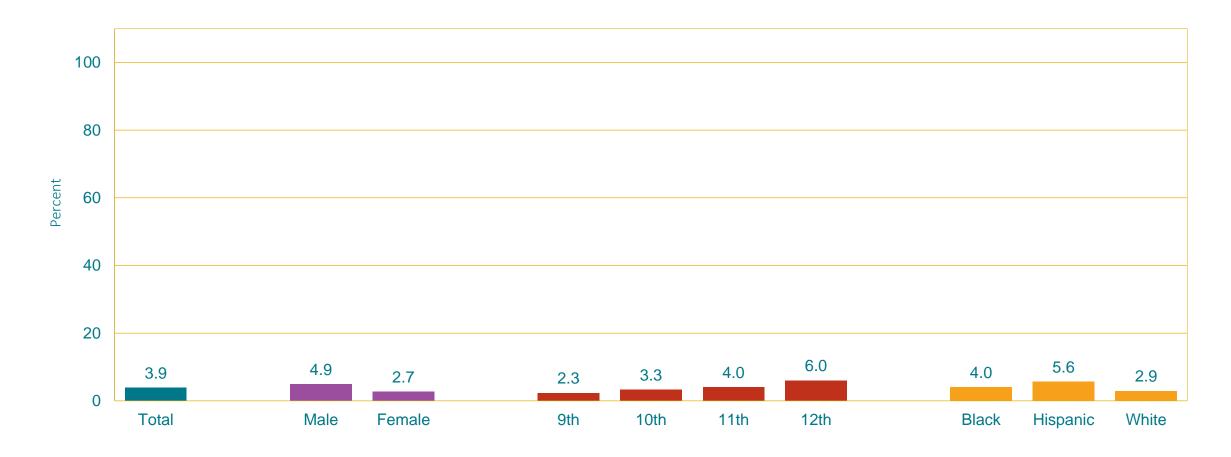
Percentage of High School Students Who Ever Used Cocaine,* 1991-2019[†]



^{*}Any form of cocaine, including powder, crack, or freebase, one or more times during their life

[†]Decreased 1991-2019, increased 1991-2001, decreased 2001-2019 [Based on linear and quadratic trend analyses using logistic regression models controlling for sex, race/ethnicity, and grade (p < 0.05). Significant linear trends (if present) across all available years are described first followed by linear changes in each segment of significant quadratic trends (if present).] This graph contains weighted results.

Percentage of High School Students Who Ever Used Cocaine,* by Sex,† Grade,† and Race/Ethnicity,† 2019



^{*}Any form of cocaine, including powder, crack, or freebase, one or more times during their life ${}^{\dagger}M > F$; 11th > 9th, 12th > 9th, 12th > 10th, 12th > 11th; H > W (Based on t-test analysis, p < 0.05.) All Hispanic students are included in the Hispanic category. All other races are non-Hispanic. This graph contains weighted results.



Opioids are a class of drugs that include the illegal drug heroin, synthetic opioids such as fentanyl, and pain relievers available legally by prescription, such as oxycodone (OxyContin®), hydrocodone (Vicodin®), codeine, morphine, and many others.

Opioids are often prescribed by doctors for pain relief, but we have to closely monitor our patients to keep them safe with it.

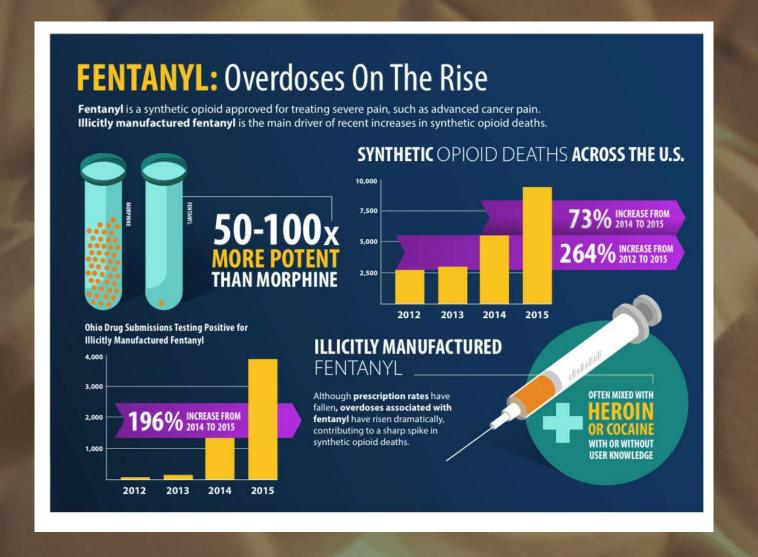
Despite this, prescription opioids are still commonly abused.

Opioids are highly addictive, but the biggest concern with opioids is how easily it is for people to overdose with them, especially when using them with other drugs like alcohol, stimulants or antianxiety medications.

Although opioids are prescribed for pain relief, they ironically can actually *increase* a person's sensitivity to pain over time, leading to higher doses.

Overdoses are deadly, opioids will slow a person's heart rate and respiratory rate, causing them to stop breathing. This can occur with any opioid, but lately it's been occurring more often with fentanyl which is a newer, more potent opioid.

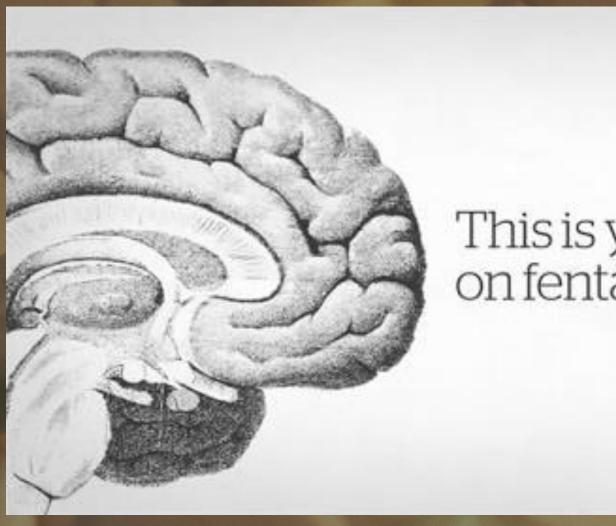
Naltrexone is a medication that you can get from the pharmacy to save someone from an overdose.



West Point Cadets OD- 3/11/22



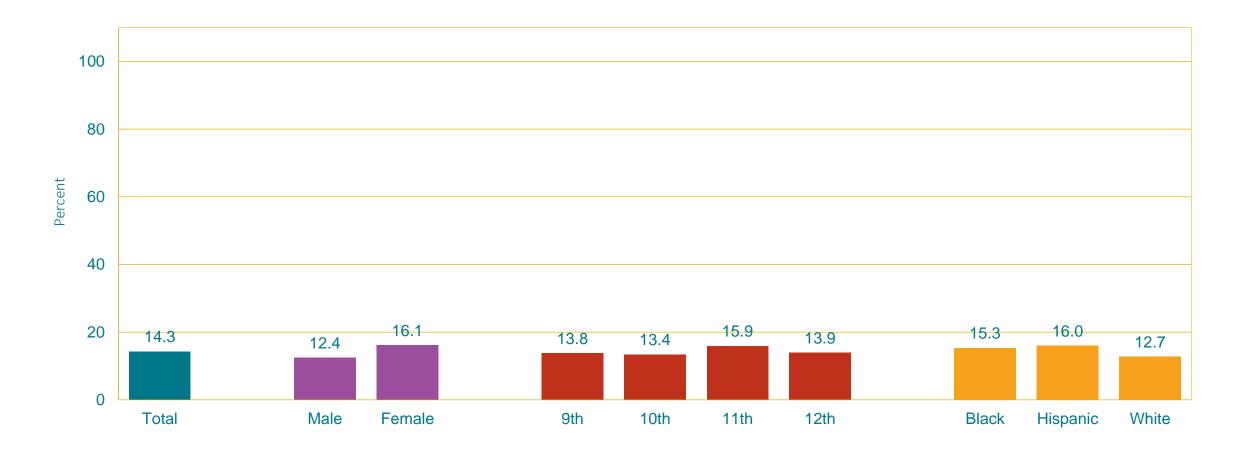




This is your brain on fentanyl



Percentage of High School Students Who Ever Took Prescription Pain Medicine Without a Doctor's Prescription or Differently Than How a Doctor Told Them to Use It,* by Sex,† **Grade**, and **Race/Ethnicity**, 2019

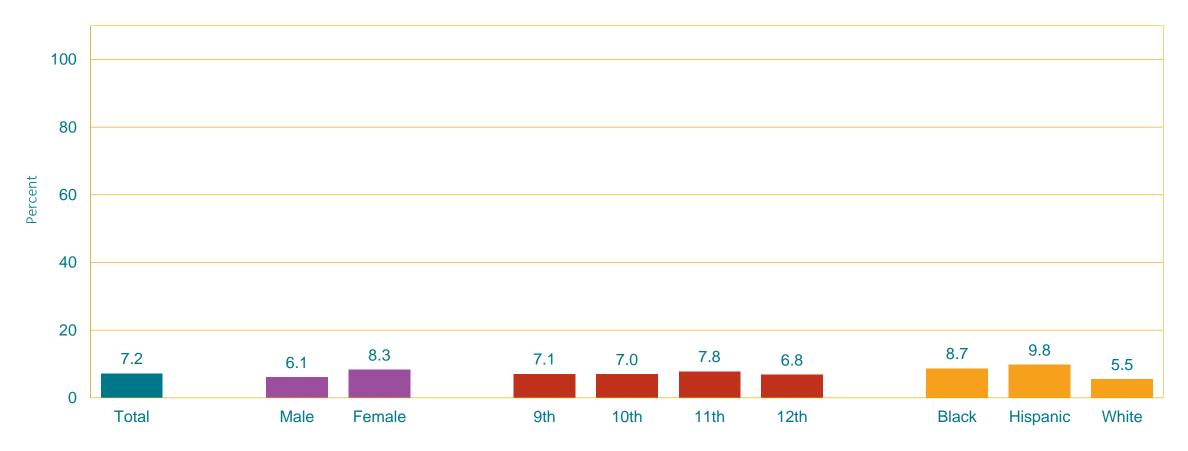


^{*}Counting drugs such as codeine, Vicodin, OxyContin, Hydrocodone, and Percocet, one or more times during their life

All Hispanic students are included in the Hispanic category. All other races are non-Hispanic.

[†]F > M (Based on t-test analysis, p < 0.05.)

Percentage of High School Students Who Currently Took Prescription Pain Medicine Without a Doctor's Prescription or Differently Than How a Doctor Told Them to Use It,* by Sex,† **Grade**, **and Race/Ethnicity**,† **2019**

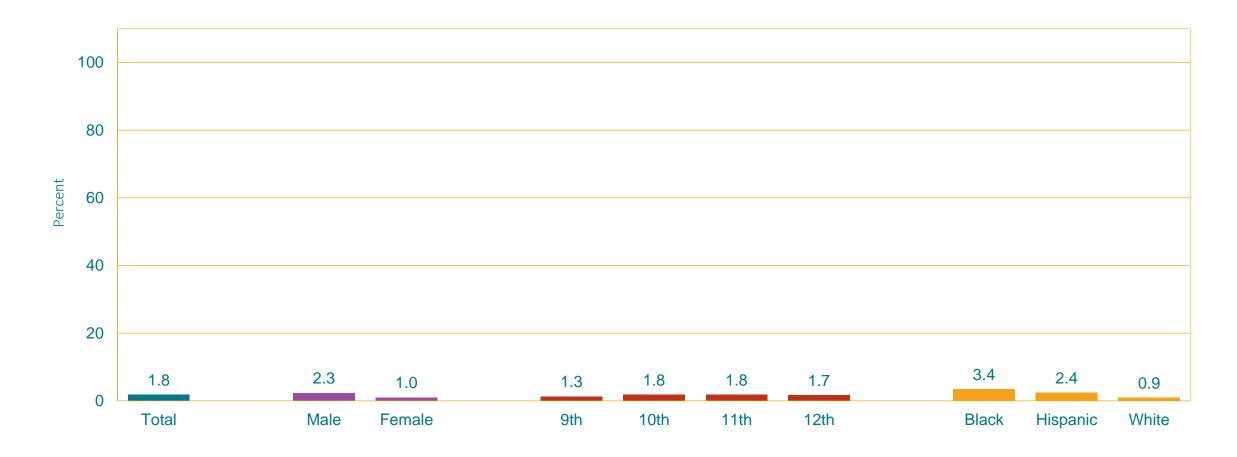


^{*}One or more times during the 30 days before the survey

All Hispanic students are included in the Hispanic category. All other races are non-Hispanic.

[†]F > M; B > W, H > W (Based on t-test analysis, p < 0.05.)

Percentage of High School Students Who Ever Used Heroin,* by Sex,† Grade, and Race/Ethnicity,† 2019



^{*}Also called "smack," "junk," or "China White," one or more times during their life

All Hispanic students are included in the Hispanic category. All other races are non-Hispanic.

[†]M > F; B > W, H > W (Based on t-test analysis, p < 0.05.)



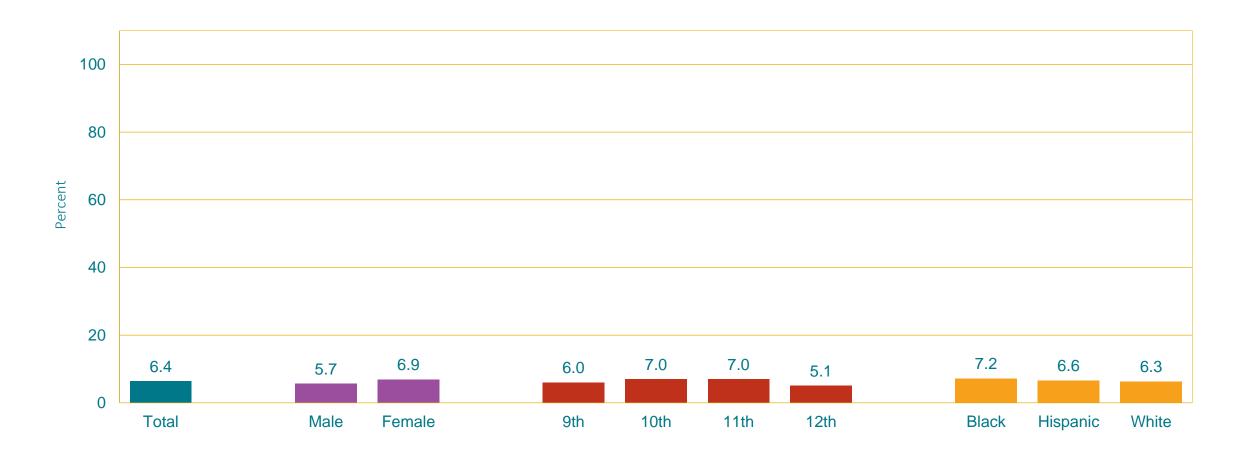
INHALANTS

Not all drugs look like drugs.

Paint thinners, degreasers, drycleaning fluids, gasoline, lighter fluids, correction fluids, permanent markers, electronics cleaners, glue, spray paint, hair or deodorant sprays, fabric protector sprays, aerosol computer cleaning products, vegetable oil sprays, butane lighters, propane tanks, whipped cream aerosol containers, refrigerant gases, ether, chloroform, halothane, nitrous oxide.

Confusion; nausea; slurred speech; lack of coordination; euphoria; dizziness; drowsiness; disinhibition, lightheadedness, hallucinations/delusions; headaches; sudden sniffing death due to heart failure (from butane, propane, and other chemicals in aerosols); death from asphyxiation, suffocation, convulsions or seizures, coma, or choking.

Percentage of High School Students Who Ever Used Inhalants,* by Sex, Grade,† and Race/Ethnicity, 2019



^{*}Sniffed glue, breathed the contents of aerosol spray cans, or inhaled any paints or sprays to get high, one or more times during their life

All Hispanic students are included in the Hispanic category. All other races are non-Hispanic.

[†]10th > 12th, 11th > 12th (Based on t-test analysis, p < 0.05.)

